

Oklahoma State Bureau of Investigation (OSBI)
Criminalistics Services Division

Physical Evidence: Packaging & Submitting to the OSBI Lab

Objectives

- Proper evidence handling
- Proper evidence packaging
- Submitting evidence to OSBI
- Discipline-specific submissions
- Expediting analysis
- Destruction



Rev4/2023

#OneTeamOneMission

Physical Evidence: Packaging & Submitting to the OSBI Lab

Evidence Handling

Rev4/2023 #OneTeamOneMission

Basic Types of Property

- Evidence Property directly related to a crime that may prove or disprove a person's involvement in a crime
- Found Property Property having no evidentiary value that appears to be lost or abandoned with no apparent owner
- Safe Keeping Property having no evidentiary value that is acquired at accident or crime scenes and cannot be immediately returned to the owner; includes firearms seized per a lawful court order (e.g. protective orders)
- Property for Destruction Property a citizen or officer has turned in and asked to have destroyed such as found drugs or other contraband which is not associated with any criminal investigation

Purpose of Proper Evidence Handling

- Preserve critical evidence
- Package evidence appropriately so it can be easily identified, located, and analyzed
- Safety of officers
- Maintain chain of custody



Rev4/2023

#OneTeamOneMission

Take Special Care with the Big Three...







Rev4/2023

#OneTeamOneMission

Physical Evidence: Packaging & Submitting to the OSBI Lab

Evidence Packaging

Rev4/2023 #OneTeamOneMission

Basic Packaging Requirements

Proper package/container

- Ensure it is suitable for the size of the evidence
- Must be made of material that will preserve the integrity of the evidence
- Must protect the evidence from loss, cross-transfer, or contamination



Rev4/2023

#OneTeamOneMission

Proper labeling • Your agency case number &/or subject's name • Description of item(s) • MUST BE LEGIBLE • Can be handwritten or applied with labels or tags

#OneTeamOneMission

Rev4/2023

Basic Packaging Requirements Proper seal 2" clear tape (Duck HP 260 or equal/better), evidence tape or a combination; heat sealing is also acceptable when necessary Initials or other unique identifier of person sealing the evidence Date recommended

Evidence Seals

- Envelopes: Seal top flap with 2"clear tape (or evidence tape), covering the entire seal
- Boxes: Seal top and bottom seams with 2" clear tape (or evidence tape); sides are not required
- Sacks: Fold down top of sack and seal across the flap and around the edges of the sack with 2" clear tape (or evidence tape)

All seals require initials or other unique identification of the person sealing the evidence on top of ANY piece of tape

Rev4/2023 #OneTeamOneMission

Evidence Seals







Rev4/2023

#OneTeamOneMission

Evidence Seals

- Plastic containers: Seal using evidence tape, either one continuous piece or two pieces across from each other; 2" tape may be used to reinforce the evidence tape, if necessary, as long as both pieces are initialed
- Cans: Seal with one continuous piece of evidence tape across the top and down the sides (including buckets with lids) or two separate pieces of evidence tape across from each other; no clear tape can be used on cans if it can be peeled off without evidence of removal

All seals require initials or other unique identification of the person sealing the evidence on top of ANY piece of tape

Rev4/2023 #OneTeamOneMission

Evidence Seals #One TeamOne Mission Evidence Seals #One TeamOne Mission

Evidence Seals

- Kits: Boxed sexual assault kits, GSR kits, and other purchased kits are acceptable with the seal provided by the kit manufacturer, and envelope-style sexual assault kits shall meet the OSBI evidence sealing requirement for envelopes
- Bulky Evidence: Evidence that does not lend itself to a container (e.g. doors, car bumpers, etc.) should have the area of interest for analysis isolated, protected and marked or initialed

All seals require initials or other unique identification of the person sealing the evidence on top of ANY piece of tape



Other Packaging Requirements

- Liquids: May require multiple containers; they must be in something that will contain the liquid if it should leak (e.g. glass jar inside of plastic sample jar or placed in a bucket)
- Glass Containers: Should be placed inside a container that will also protect the glass from breaking



Rev4/2023 #OneTeamOneMission

Other Packaging Requirements

- Fentanyl: If evidence is an unknown powder or possible Fentanyl, package envelope in a K-PAK bag or similar packaging and label outer package as "Possible Fentanyl" when suspected
- Biohazards: Must be packaged in paper and labeled
- Sharps Must be packaged in appropriate containers







Rev4/2023

#OneTeamOneMission

Physical Evidence: Packaging & Submitting to the OSBI Lab

Evidence Submission

Rev4/2023 #OneTeamOneMission 1

Evidence Acceptance Policy

- https://osbi.ok.gov/forensicservices/quality-system-overview
 - Use Chrome or Firefox browsers; do not use Internet Explorer
- Quality system/accreditation
- Evidence submission information
- Policies/procedures
- Notifications
- Feedback

Rev4/2023 #OneTeamOneMission

Oklahoma State Bureau of Investigation — Criminalisities Services Division
(OSBI CSD)

Service Landardines

The following summaries type of case which is cased on protein which was deep state of the market of the complete of the state of the market of the state of the state of the market of the market of the state of the sta

Evidence Acceptance Policy

- The evidence must be submitted by an individual or agency authorized to request services
 - Agencies and individuals authorized to request services are listed in Title 74, Sections 150.2 and 150.5
 - The lab cannot accept evidence from private citizens or other individuals/agencies not listed in statute



Rev4/2023 #OneTeamOneMission

Evidence Acceptance Policy

- The evidence must be relevant to a *criminal* investigation which should, in most circumstances, be expected to result in criminal charges being filed
 - Your request for analysis should be for "probative" evidence &/or reasonable, e.g. Does the analysis help answer an investigative question?
 - Evidence relevant to civil investigations or non-criminal product cases such as food or drugs suspected of being old, faulty, etc., will not be accepted for analysis



Evidence Acceptance Policy

- Evidence must have a legitimate associated service request which complies with OSBI policies
 - OSBI reserves the right to select the most appropriate testing method(s) and to select the item(s) most appropriate for analysis
 - Evidence will not be accepted for the purpose of long-term storage or if the lab cannot meet the needs of the customer



Rev4/2023 #OneTeamOneMission

Evidence Acceptance Policy

- Evidence must be submitted in person, via evidence locker, or through a delivery service such as the United States Postal Service (USPS), United Parcel Service (UPS), or Federal Express (FedEx)
 - Different units do have certain submittal requirements and exceptions



 Rev4/2023
 #OneTeamOneMission
 2

Evidence Acceptance Policy


- Evidence samples submitted for the purpose of comparison (paints, fibers, projectiles, DNA, etc.) must be accompanied by the appropriate reference samples
 - Exception: This does not apply to samples submitted for comparison to a database
- Evidence must <u>not</u> include syringes, which under normal circumstances will not be accepted for analysis
 - Exceptions to this will be evaluated on a case-by-case basis and must be approved by a Criminalistics Administrator or the CSD Director
- Explosives/fireworks will <u>not</u> be accepted for analysis
- All weapons must be submitted in person

Rev4/2023 #OneTeamOneMission 2

Request for Laboratory Examination (RFLE)

- Complete the entire form
- Print *legibly* or type
 - Officer contact info
 - Case info
 - Suspect(s) info (if known)
 - Victim(s) info
 - Description of items being submitted and type of exam(s) requested
 - Check Yes or No for a copy of the report to be made available to the District Attorney
- Sign the form

Rev4/2023 #OneTeamOneMission



Other Things to Document on RFLE

- If evidence has been removed from a body cavity
- If powder is possible Fentanyl
- If glass or sharps are inside of puncture proof containers

EVIDENCE INITIAL HERE
WARNING!! POLICE SEAL
DO NOT REMOVE

EVIDENCE INITIAL HERE
WARNING!! POLICE SEAL
DO NOT REMOVE

EVIDENCE
INITIAL HERE
WARNING!! POLICE SEAL
DO NOT REMOVE

INITIAL HERE
WARNING!! POLICE SEAL
DO NOT REMOVE

Rev4/2023

#OneTeamOneMission

27

Evidence Acceptance Facilities

Forensic Science Center

800 E 2nd St; Edmond (405) 330-6724

Northeast Regional Laboratory

1995 Airport Pkwy; Tahlequah (918) 456-0653

McAlester Evidence Facility

(Evidence Submission Only)
701 W Carl Albert Pkwy; McAlester
(918) 423-6672

Lawton Evidence Facility

(Evidence Submission Only)
1010 SW Railroad St; Lawton

(580) 291-8127

Rev4/2023

#OneTeamOneMission

Evidence Acceptance Hours

Evidence is accepted between 8am – 4pm Monday thru Friday



Rev4/2023 #OneTeamOneMission 2

OSBI Evidence Lockers

- Located in the evidence receiving facilities in Edmond, Tahlequah, McAlester, and Lawton, and accessible during normal laboratory operating hours
- Available for your convenience should a Physical Evidence Technician (or other OSBI Criminalistics personnel) not be available to receive evidence from you
- Each case will still need a submittal form (RFLE) filled out and left with the evidence
- Chain of custody for the OSBI laboratory system will not begin until your evidence is retrieved from the evidence locker by an authorized individual
- Once the evidence is logged in, the evidence receipt will be available to you on the Report Portal


OSBI Evidence Lockers

- Evidence that can <u>not</u> be placed into evidence lockers:
 - Firearms
 - Wet items
 - Items that need to be stored in the refrigerator or freezer
 - DNA/Biology cases
 - Exceptions: Known reference (buccal) swabs and sexual assault kits submittal envelope
 1 can be submitted via the evidence locker without prior approval / submittal envelope
 2 can only be accepted via the evidence locker with prior approval from Specialized
 Biology Unit personnel
 - If you need to submit these types of items to McAlester, Enid, or Lawton, please call your laboratory before traveling to ensure someone will be available to accept your evidence

Rev4/2023 #OneTeamOneMission 3

Submitting Evidence By Mail

- Only one case per mailing container
- Place evidence envelope inside of manila envelope or mailing container
- Seal the mailing container the same as the evidence envelope, this mailing container is now part of the evidence
- Complete RFLE and place in envelope taped to the *outside* of mailing container, similar to a packing slip
- If evidence is not packaged properly it will be shipped back to the agency for proper submittal



Physical Evidence: Packaging & Submitting to the OSBI Lab

Discipline-Specific Submissions

Rev4/2023 #OneTeamOneMission 3

Submitting Toxicology Evidence

- DUI kits can now be submitted (hand delivered) to any OSBI laboratory or regional evidence acceptance facility or they can be mailed to the OSBI FSC (Edmond)
- Hand deliver all other toxicology evidence, including but not limited to DFSA kits, alcoholic content, nonvehicular homicides, etc. (everything that is not a DUI) to any OSBI laboratory or regional evidence acceptance facility
- DFSA kits must be refrigerated at all times (due to the urine in the kits)

Rev4/2023



#OneTeamOneMission

Submitting CDS (Drug) Evidence

- Must be packaged separately from other property
 - Leave the drugs in existing container but package that appropriately
- Submit only what you actually need tested
- Do <u>not</u> submit:
 - Syringes
 - Field test kits
 - Receipts, rubber bands, lighters/matches, other trash
 - Razorblades/knives
 - Exception: Submittal okay if residue present but must be packaged appropriately
- Marijuana with any perceptible moisture content (i.e. fresh plants) must be loosely packaged in a paper container that allows for drying or shall be dried prior to storage; fresh plants will mold in plastic





Rev4/2023 #OneTeamOneMission

Submitting Trace Evidence

- Match packaging size to evidence
 - Submit entire object when possible and practical
 - Package arson evidence in lined cans or arson bags
- Collect known samples close to damage
- Document location of known and unknown samples
- Never submit evidence from known and unknown samples in the same packaging



Submitting Firearms

- All firearms must be submitted in person and must be unloaded
 - Must document on package & RFLE that gun is unloaded
- Preferred packaging: cardboard gun box
 - If DNA is needed, do not package in plastic
- Do not put anything inside the barrel that could alter or damage the weapon
 - If you use zip-ties, please do not thread through the barrel
- Magazines should be removed from firearm and packaged with it
- Ammunition should <u>not</u> be packaged with the firearm & should <u>not</u> be submitted (safety hazard)
- Do not submit extra firearm accessories, such as extra magazines, holsters, cleaning gear, gun box, etc.
- Properly label if biohazard is possible

Rev4/2023 #OneTeamOneMission





37

Submitting Projectiles

- No metal to metal contact
 - Package separately
- Preferred packaging: smaller containers within a larger container
- Use container to document any agency item/marker numbers
- Properly label if biohazard is possible



Rev4/2023

#OneTeamOneMission

Submitting Cartridge Casings

- The decision to package them separately or together is at the submitter's discretion
 - If each has unique agency item/marker number, need to be packaged separately, with that information on container (do not write/scribe on the evidence)
- Preferred packaging: smaller containers within a larger container
- Properly label if biohazard is possible



Rev4/2023 #OneTeamOneMission 3

Submitting Toolmark Evidence

- Tools and tool-marked items should always be protected against damage
- Submit both tool & tool-marked item(s) for analysis
- If evidence is cut in order to submit (e.g. wire from a wall or spool), mark the end you cut



Rev4/2023

#OneTeamOneMission

Submitting Evidence for Distance Determination

- Submit firearm in question
- Submit only victim's/target surface clothing with bullet hole(s)
 - OSBI does not process suspect's clothing for muzzle-to-target distance determination
- Submit only the outer garment, if known
- Submit only dried clothing
 - The item should be dried as flat as possible, not wadded up, as this will assist us with the chemical processing of the garment
- Multiple garments/articles of clothing need to be packaged separately to prevent cross-contamination

Rev4/2023 #OneTeamOneMission 4

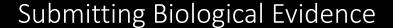
Submitting Latent Prints

- Digital images of latent prints or impression evidence will not be accepted by email submission and must be submitted on physical media (CD, DVD, etc.)
 - Exception: Digital images of impressions for the sole purpose of identification of deceased or living individuals may be submitted via email
- Submit complete known impressions of all victims and suspects with evidence, if possible; this will provide the necessary comparison materials to complete your case in a more timely manner

Submitting Biological Evidence

- All Forensic Biology evidence must be submitted in person
 - Exception: Sexual Assault Evidence Collection Kits and known buccal (cheek) swabs for DNA reference samples may be submitted via evidence locker or a delivery service
 - · Always keep sexual assault kits separate from clothing
- Never package biological evidence in plastic; always package in paper to prevent mold and contamination
- Wet items must be air-dried prior to packaging
 - Never blow on samples to dry them
- Swab or take cuttings from large items if possible
 - Simple cotton swabs submitted in envelopes are best for the collection of crime scene stains and known samples
 - Control swabs are not needed
- Never touch any biological sample; it may transfer your DNA to the item
- Never lick outer envelopes to seal them
- · Must mark all biology evidence as biohazard





- Cases are "triaged" as they are submitted to determine which items are best suited for analysis based on circumstances of alleged crime; be prepared to answer questions from a biologists during submittal
 - Major crimes (homicides, assaults & robberies) will be discussed with the officer &/or DA to determine best items for processing at the time of submission
 - Property crimes (burglaries, larcenies, arsons) are limited to a maximum of 3 items (not including knowns)
 - Sexual assault kits (envelope 1 only) do <u>not</u> require consultation with a biologist; all other sexual assault evidence (kit envelope 2, clothing, bedding, etc.) require consultation with a biologist
 - · Non-reporting and anonymous sexual assault kits are not accepted

Submitting Biological Evidence

- All biology submittals must have the RFLE and an accompanying incident report that describes what happened and from where items were collected
 - Helps us determine your best evidence
 - Helps us determine if a piece of evidence is CODIS eligible or not
 - Speeds up analysis (fewer phone calls for info)

Rev4/2023 #OneTeamOneMission

Submitting Biological Evidence

- All DNA requests must be submitted with known reference samples; this must include samples from the victim, suspect(s) [if possible] and exclusionary knowns, as needed
 - Known DNA reference samples must be labeled with who they are collected from in item descriptions (not just "DNA swabs" or "known swabs")
 - Known/reference samples do not need to be labeled or packaged separately for whatever side of the mouth they are collected from
 - Do not use OSBI Offender Collection Kits (CODIS kits) for known DNA reference sample collection

Physical Evidence: Packaging & Submitting to the OSBI Lab

Expediting Analysis

#OneTeamOneMission

Rev4/2023

Rev4/2023

Things That Slow Down Lab Analysis Discrepancies Extra items (not analyzed) Packaging Safety issues

#One Team One Mission

How to Expedite Analysis

- Appropriately label all evidence on outer containers with enough detail to determine who or where item(s) was/were collected from
- Include direct contact information of the requesting officer on RFLE, e.g. if officer works night shift, provide e-mail in addition to phone number
- Separate and submit evidence needing different types of analysis in different packages where possible, e.g. unknown substance for drugs in one container, clothing for biology in another container, etc.
- Submit evidence in a timely manner to allow plenty of time for analysis prior to court dates (2 to 3 months is preferred)
- Make sure all appropriate evidence is submitted prior to requesting us to "rush" your case

Rev4/2023 #OneTeamOneMission 49

Communication

- Notify us when the status of a case changes
 - New case information
 - Court dates
 - Rush/expedite
 - Analysis is no longer needed
 - Communication is key!


Physical Evidence: Packaging & Submitting to the OSBI Lab

Destruction

Rev4/2023 #OneTeamOneMission 5

Destruction

- Per Title 63 Oklahoma Statutes, Sections 2-507 and 2-505(B) the OSBI is required to destroy all drugs and drug paraphernalia
- Once evidence is no longer needed for court or investigation purposes, evidence can be submitted for destruction
- Complete OSBI Destruction Form
- Sign and date the bottom



Destruction

- OSBI does <u>not</u> take any of the following for destruction:
 - Alcohol
 - Biological evidence
 - Ammunition or fireworks
 - Cell phones or electronics
 - Batteries
 - Car tags

Rev4/2023 #OneTeamOneMission

Physical Evidence: Packaging & Submitting to the OSBI Lab

Summary & Resources

Summary

- Proper evidence handling ensures evidence integrity/preservation, chain of custody & safety
- General and discipline-specific proper evidence packaging and submission encompasses:
 - Proper containers, labeling & seals
 - OSBI Evidence Acceptance Policy
 - OSBI Request for Laboratory Examination (RFLE) (lab submission form)
 - OSBI laboratories/facilities & hours of operation
 - Ways to submit to OSBI (in-person, evidence lockers, mail)
- You can assist in expediting analysis
- OSBI destroys all drugs and drug paraphernalia

Rev4/2023 #OneTeamOneMission 5

Resources

https://osbi.ok.gov/forensic-services/quality-system-overview

- Facilities & Available Services, OSBI CSD QMA 4.1
- Evidence Acceptance Requirements, OSBI CSD QMA 2
- Evidence Packaging & Sealing Requirements, OSBI CSD QMA3
- Service Limitations, OSBI CSD QMA 4.2
- Alternate Service Providers, OSBI CSD QMA 5
- Request for Laboratory Examination (RFLE) form (laboratory submittal form), OSBI CSD QPA 5.1
- Destruction form, OSBI CSD QPA 7.1
- "Syringes No Longer Accepted" customer notification
- "Evidence Description Accuracy" customer notification
- "Submittal of Sexual Assault Evidence Collection Kits" customer notification
- OSBI Laboratory Reports Online registration form
- OSBI CSD Laboratory Kit & Supply Request form
- OSBI Forensic Laboratory Customer Service Survey
- OSBI Evidence Collection Manual: https://osbi.ok.gov/sites/g/files/gmc476/f/documents/crime_scene_manual.pdf

Resources



Julie Garrett, Supervisor, OSBI Physical Evidence Unit Julie.Garrett@osbi.ok.gov (405) 715-9514

Rev4/2023 #OneTeamOneMission 57

Thank You

For comments and/or recommendations to improve this presentation, contact:

Barbara Wells, Administrator, Criminalistics Services Division

Barbara.Wells@osbi.ok.gov

(405) 715-9549

Rev4/2023 #OneTeamOneMission

History

- Revision 0, September 8, 2022: Initial/original presentation
- Revision 1, December 1, 2022: Removed all references to Digital Evidence
 Unit (due to transfer from CSD to Investigative Division) and reworded the
 "Submitting Toxicology Evidence" slide and notes to clarify that toxicology
 evidence, including DUI kits, can be submitted to any OSBI
 laboratory/evidence acceptance facility
- Revision 2, April 3, 2023: Updated names of OSBI Evidence Facilities, added slide 36 under CSD, updated info on "Thank You" slide
- Revision 3, July 25, 2023: Removed NWRL from lab locations
- Revision 4, August 9, 2023: Updated to OSBI brand/color, removed slide 36.