

## Crime in Oklahoma, 2020 Selected Findings, Law Enforcement Officers Killed or Assaulted

September 1, 2021

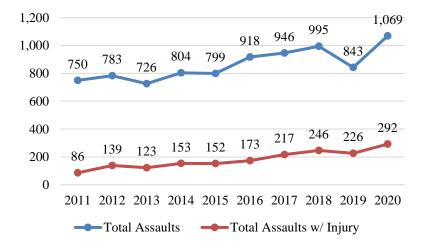
# The Oklahoma Uniform Crime Reporting Program collects data on law enforcement officers killed or assaulted in the line of duty.

According to reporting guidelines, assault on a law enforcement officer includes "any assault or death that occurred while the officer was working in an official capacity (on or off-duty), had full arrest powers, was wearing or carrying a badge and firearm, and was being paid from public funds."

#### In 2020, one officer was killed as a result of a felonious act, and zero officers were killed as a result of negligence excluding motor vehicle collisions or accidents.

There were 1,069 officers assaulted in 2020, which is a 26.8% increase from the 843 officers assaulted in 2019. From 2011-2020, 2020 had the largest increase in officer assaults. Of the 1,069 officers assaulted, 72.7% reported no injuries and 27.3% reported injuries (Figure 1).

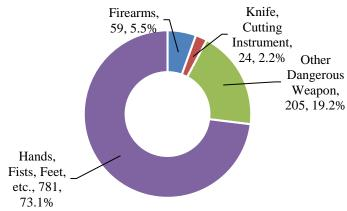
Figure 1. Total Assaults and Total Assaults with an Injury, 2011-2020



#### Personal Weapons (Hands, Fists, Feet, etc.) was the most commonly (73.1%) used weapon in Officer Assaults.

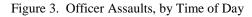
Other weapons used in an Officer Assaults included Other Dangerous Weapon (19.2%), Firearms (5.5%), and Knife, Cutting Instrument (2.2%).

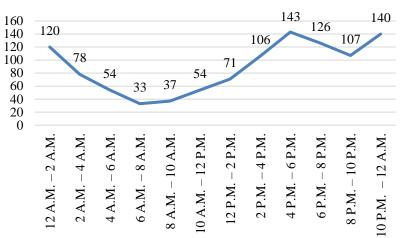
Figure 2. Officer Assaults, by Weapon Type



### 4:00 P.M – 6:00 P.M had the highest number of Officer Assaults at 143 (Figure 3).

Most (69.4%) officer assaults occurred from 2:00 P.M through 2:00 A.M. While the remaining 30.6% occurred from 2:00 A.M through 2:00 P.M. The least common time an Officer Assault occurred was between 6:00 A.M. and 8:00 A.M.





#### In 45.7% of Officer Assaults, the officer was assigned to a One Man Vehicle, Assisted.

One Man Vehicle, Alone assignments accounted for 27.6% of Officer Assaults, and Other, Assisted accounted for 15.9%. Of all Officer Assaults, only 4.7% of officers were in a Two Man Vehicle Assignment. The remaining Officer Assaults occurred during Other, Alone (4.3%), Detective, Assisted (0.9%), and Detective, Alone (0.8%) assignments.

Table 1. Officer Assaults by Type of Assignment

| Type of<br>Assignment | Alone /<br>Assisted | Number<br>Assaulted | % of Total |
|-----------------------|---------------------|---------------------|------------|
| Two Man Vehicle       |                     | 50                  | 4.7        |
| One Man Vehicle       | Alone               | 295                 | 27.6       |
|                       | Assisted            | 489                 | 45.7       |
| Detective             | Alone               | 9                   | 0.8        |
|                       | Assisted            | 10                  | 0.9        |
| 0.1                   | Alone               | 46                  | 4.3        |
| Other                 | Assisted            | 170                 | 15.9       |
| Total                 |                     | 1,069               | 100.0      |

The most common (22.6%) circumstance leading to an assault was a Disturbance Call and the second most common circumstance was Handling, Transporting Prisoner at 21.0% (Table 2).

The least common (0.07%) circumstance leading to an assault was a Civil Disorder.

| Table 2. | Officer Assaults, | by Type of | Assignment |
|----------|-------------------|------------|------------|
|----------|-------------------|------------|------------|

| Circumstance  | Number<br>Assaulted | % of<br>Total |
|---|---------------------|---------------|
| Disturbance Call                                    | 242                 | 22.6          |
| Handling, Transporting Prisoner                     | 225                 | 21.0          |
| All Other   | 198                 | 18.5          |
| Attempting Other Arrest                             | 120                 | 11.2          |
| Traffic Pursuits and Stops                          | 108                 | 10.1          |
| Investigating Suspicious Person or<br>Circumstances | 83                  | 7.8           |
| Mentally Deranged                                   | 44                  | 4.1           |
| Burglary in Progress                                | 20                  | 1.9           |
| Robbery in Progress                                 | 11                  | 1.0           |
| Ambush - No Warning                                 | 10                  | 0.9           |
| Civil Disorder                                      | 8                   | 0.7           |
| Total   | 1,069               | 100.0         |